Examining China's CREDIT SUISSE Semiconductor Self-Sufficiency

Present and Future Prospects

17 November 2020 Equity Research | Asia Pacific

Research Analyst

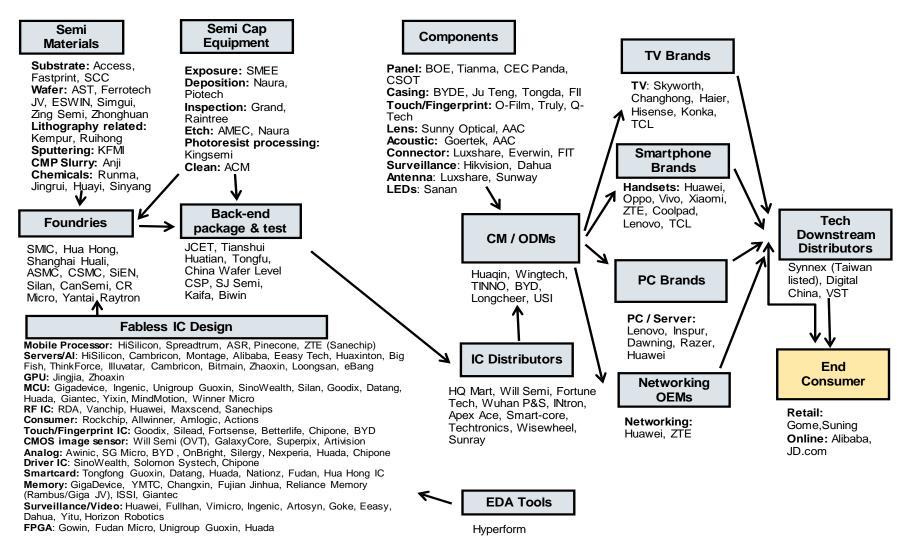
Randy Abrams, randy.abrams@credit-suisse.com

DISCLOSURE APPENDIX AT THE BACK OF THIS REPORT CONTAINS IMPORTANT DISCLOSURES, ANALYST CERTIFICATIONS, LEGAL ENTITY DISCLOSURE AND THE STATUS OF NON-US ANALYSTS. US Disclosure: Credit Suisse does and seeks to do business with companies covered in its research reports. As a result, investors should be aware that the Firm may have a conflict of interest that could affect the objectivity of this report. Investors should consider this report as only a single factor in making their investment decision.

Examining China's Semiconductor Self-Sufficiency Present and Future Prospects

- China building a domestic tech supply chain, although semis have lagged
- Domestic market is 60% of IC consumption, but only 25% of end demand
- Policy support through the IC fund, grants, tax breaks, Sci-Tech listings
- China suppliers having varying traction taking share: gaining in some IC categories and back-end, mixed in foundry and lagging in equipment
- Domestic investment poised to continue in-spite of US resistance
- High valuations a cheap source of funding for domestic suppliers

China building out its tech and semi ecosystem



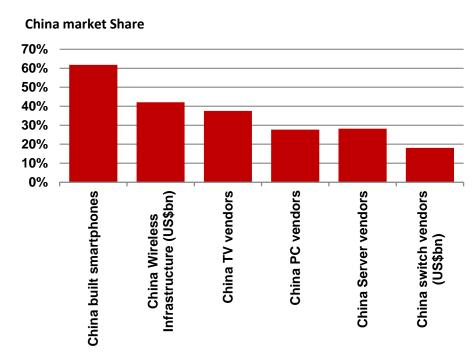
Source: Company data, Credit Suisse

China ~25% of tech demand, 30-40% hardware units

China as a market about 25% of tech product demand

China share Units (mn) / Capex (US\$bn) 350 70% 300 60% 250 50% 200 40% 150 30% 100 20% 10% 50 0% 0 PC units xEV units Smartphones **Smartphones** TV units **BAT** capex Wireless capex **Auto units** Units (mn) -■-% of total

China domestic suppliers gaining higher global share



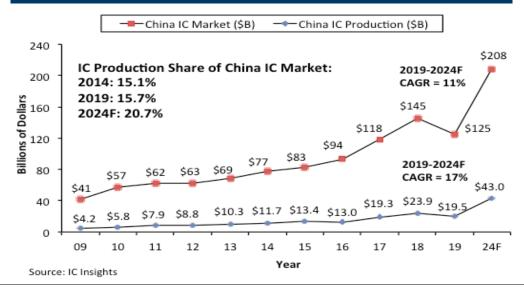
Source: IDC, Omdia, Company Data, Credit Suisse Estimates

China targeting ICs to close its gap to consumption

China semiconductor sales at US\$150bn as of 2019, but includes shipments re-exported as final products to other geographies



China IC manufacturing still far lagging consumption

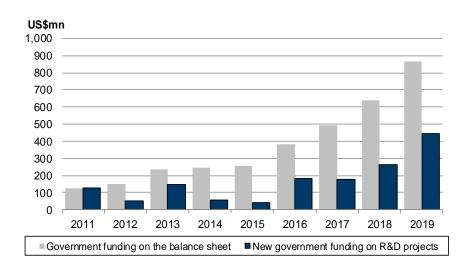


China providing policy support for its IC industry

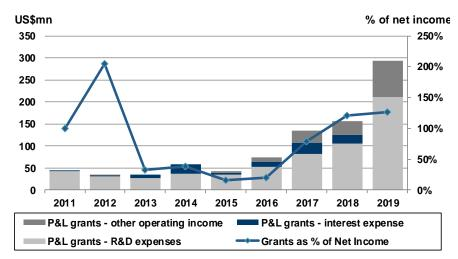
Target sector	Change	New	Old	Previous Policy
IC manufacturing	Added	Waive the 1st 10 year corporate income tax for IC manufacturing companies or projects for 28nm or below if in operations for over 15 years	1st 5 years profit tax exempt & 50% reduction in the next 5 years for ICs <65nm set up after 1/1/18 or ICs <250nm set up before 12/31/17; 1st 2 years of profit tax exempt & 50% reduction in the following 3 years for IC <130nm set up after 1/1/18 or ICs <0.8 micro set up before 12/31/17.	Notice on Corporate Income Tax Policies for IC Manufacturing Companies (2018), Caishui Circular (2018)
IC design and software	Changed	Waive the first five-year corporate income tax after turning profitable, and lower the income tax thereafter to 10% (vs normal rate of 25%)	Waive the 1st 2 years of corporate income tax after turning profitable, and cutting in half to 12.5% for the next 3 years	Announcement on Corporate Income Tax Policies for IC Design and Software Companies (2019)
IC manufacturing, packaging, materials	Added	Waive import tariffs for raw materials, consumables and semi equipment <65nm, specialty logic < 250nm, and compound semi & advanced OSAT <500nm	Waive Import tariffs for certain raw materials, consumables and some equipment for ICs <500nm (some apply to ICs <250nm or investment > Rmb8 bn).	Adjustment to the list of import tariff waiver for raw materials & consumable parts of IC companies (2015)
IC Industry	Expanded	2 nd National IC fund in 2019 (US\$29bn)	1st National IC fund in 2014 (US\$20bn) + US\$150bn of municipal/private funding	MIIT and China's Ministry of Finance Support
All IC companies	Added	Encourage and support IC companies to IPO in Sci-Tech Board or Growth Enterprises Market, with an accelerated IPO review process	List in Hong Kong, US as an A-Share	A Basket of Measures to Further Boost the Software and IC Industry (2011)

China funding for advanced foundry growing

SMIC's government funding for R&D ramping up

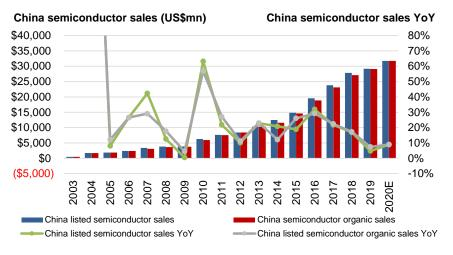


Government grants recognized continues to grow



China listed semiconductor sales rebounding

China Semis: Trade/Tech war has moderated growth



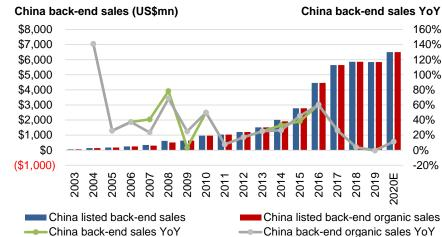
China Fabless: Sales growth decelerated in 2019-20



China foundry: Rebounding in 2020



China Back-end: M&A boosted 2015-16, rebounding in '20



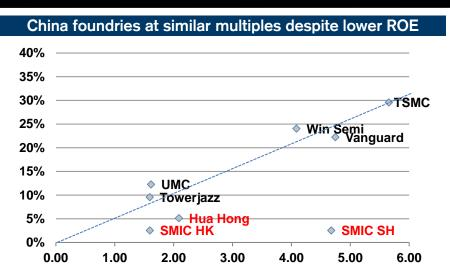


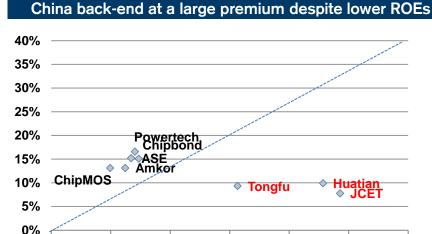
China has been gaining industry share in semis



Source: Company Data, Gartner, Credit Suisse estimates

High China valuations provide access to capital





3.0

5.0

6.0

4.0

Market cap (US\$mn) P/E multiple (x) China Taiwan \$45,000 150 \$36,000 120 \$27,000 90 \$18,000 60 30 \$9.000 \$0 Montage NavInfo Novatek Goodix SG Micro Amlogic Parade ASpeed Elan Himax Egis Gigadevice Maxscend Mediatek Global Unichip Will Semi

China fabless at a substantial premium P/E to Taiwan (66x vs. 20x)



P/E Multiple

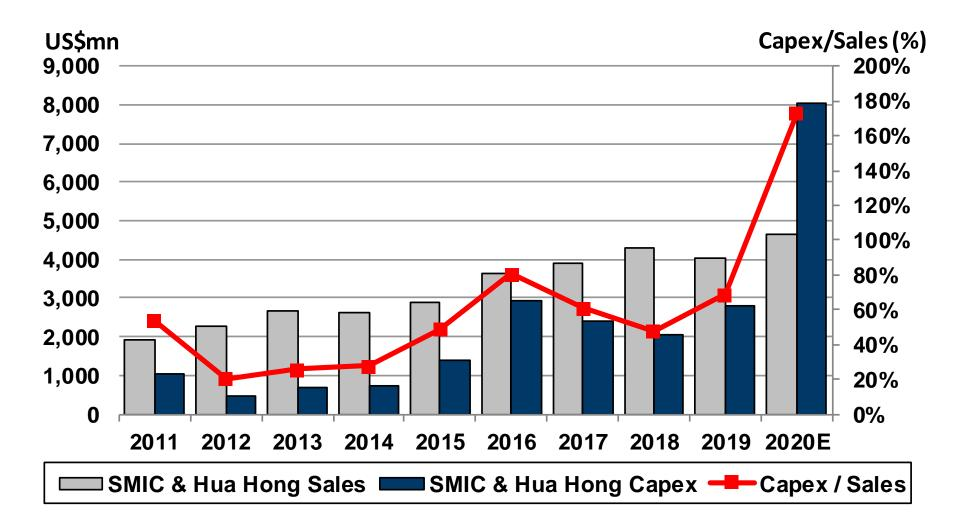
1.0

2.0

0.0

■ Mkt Cap

China foundries' capex above their sales in 2020



Source: Company Data, Credit Suisse estimates

Domestic and Overseas players adding to China fabs

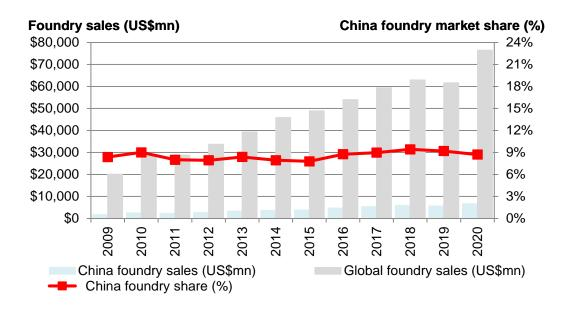
Origin Country	Company	Fab Site	Wafer size	Segment	Node (nm)	Installed (WPM)	Next phase planned	Final Capacity (WPM)
China	CR Micro	Qongqing	8"	IDM	0.35-0.18um	0	30,000	30,000
China	CXMT	Hefei	12"	DRAM	19nm	20,000	30,000	125,000
China	Fujian Jinhua	Fujian	12"	DRAM	25nm	On Hold	0	60,000
China	GTA Semi/ASMC	Shanghai	8"	Foundry	0.35-0.18um	10,000	60,000	60,000
China	GTA Semi/ASMC	Shanghai	12"	Foundry	65nm BCD	3,000	47,000	50,000
China	Hua Hong JV	Wuxi	12"	Foundry	90-55nm	20,000	20,000	80,000
China	Huali Micro	Pudong	12"	Foundry	28-14nm	60,000	20,000	80,000
China	SiEn	Qingdao	8"	Foundry	110nm+	0	0	30,000
China	SiEn	Qingdao	12"	Foundry	55/40nm	0	0	40,000
China	SMIC JV	Beijing	12"	Foundry	40/28nm	56,000	14,000	170,000
China	SMIC JV	Shanghai	12"	Foundry	14nm	7,000	8,000	35,000
China	YMTC	Wuhan	12"	3D NAND	3D NAND	20,000	30,000	300,000
Upcoming fa	bs by domestic comp	anies				176,000	199,000	905,000
US	Alpha & Omega	Chongqing	8"	Discretes	130nm+	25,000	0	25,000
US	Alpha & Omega	Chongqing	12"	Discretes	130nm+	10,000	10,000	40,000
Korea	Hynix	Wuxi C3	12"	DRAM	1x nm	140,000	20,000	170,000
US	Intel	Dalian	12"	NAND	3D NAND	85,000	15,000	100,000
Taiwan	Powerchip Nexchip	Hefei	12"	Logic	90nm	20,000	10,000	40,000
Korea	Samsung	Xian	12"	3D NAND	3D NAND	150,000	110,000	260,000
Taiwan	TSMC	Nanjing	12"	Foundry	16nm	20,000	20,000	80,000
Taiwan	UMC JV	Xiamen	12"	Foundry	28nm	17,000	8,000	25,000
Upcoming fa	bs by overseas comp	anies				467,000	193,000	740,000

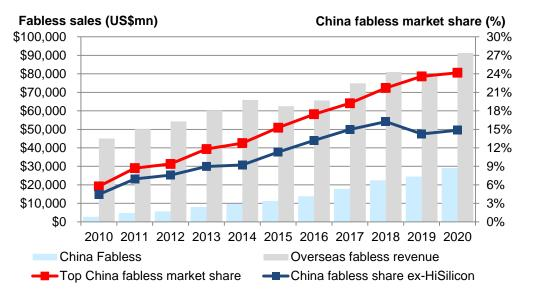
Recap of key themes

- China building a domestic tech supply chain, although semis have lagged
- Domestic market is 60% of IC consumption, but only 25% of end demand
- Policy support through the IC fund, grants, tax breaks, Sci-Tech listings
- China suppliers having varying traction taking share: gaining in some IC categories and back-end, mixed in foundry and lagging in equipment
- Domestic investment poised to continue in-spite of US resistance
- High valuations a cheap source of funding for domestic suppliers

Q&A Details

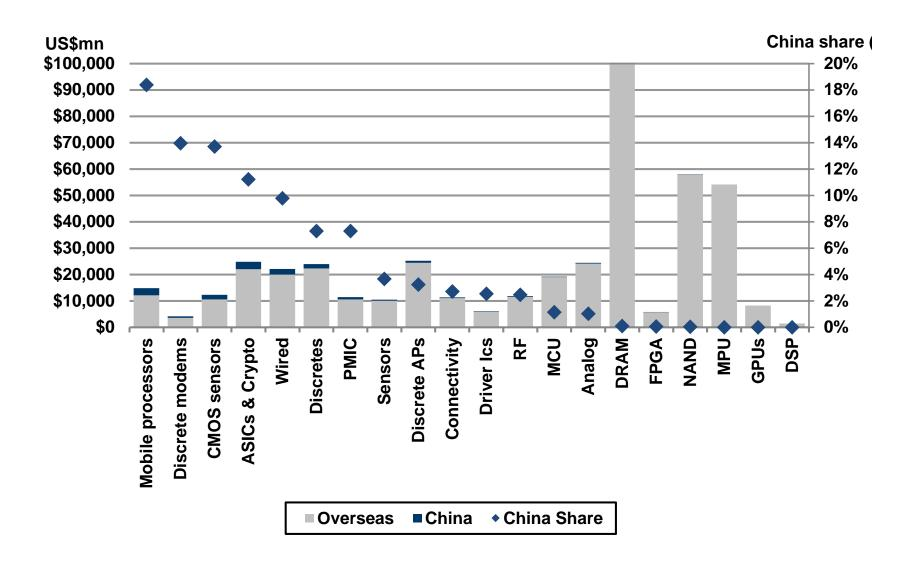
China foundry share stagnant, fabless share rising





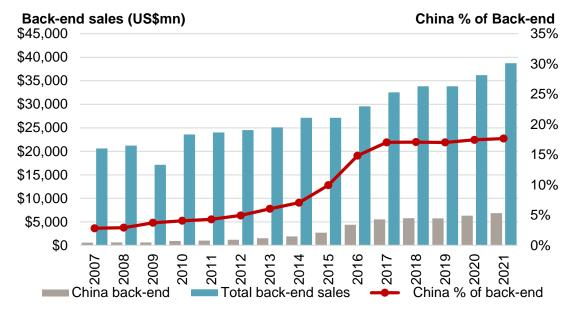


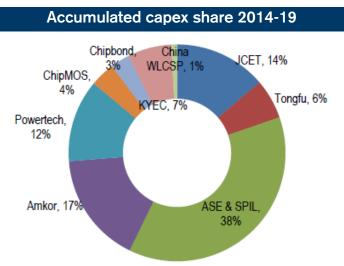
China targeting to share gains in more IC categories



Source: Gartner, Company Data, Credit Suisse estimates

China OSATs gaining share following M&A







China has low share in equipment and materials

China equipment suppliers still very small vs global players
--

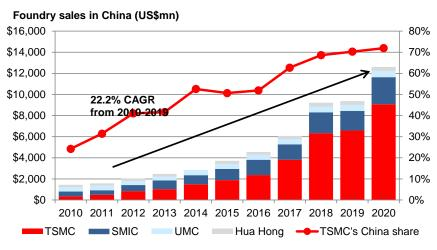
			Incu	ımbent equip	ment suppl	iers		Emergi	ng China sı	ıppliers
	2019 Size (\$bn)	ASML	Applied Materials	Lam Research	KLA Tencor	Tokyo Electron	Screen	AMEC	Naura	ACM
Deposition	\$12.0		44%	19%		10%		1.1%	0.9%	0.1%
Lithography	\$11.7	83%	0%							
Etch	\$10.8		18%	45%		28%		1.1%	0.8%	
Process Control	\$6.2	5%	11%		54%					
Material Removal/Clean	\$3.7		18%	34%		24%	10%	0.7%	0.8%	0.6%
Fab Automation	\$2.9		5%							
Photoresist Processing (Track)	\$2.1					91%	6%			
СМР	\$1.4		66%							
RTP	\$1.4		40%			20%	4%		1.7%	
Ion Implant	\$1.2		60%							
Wafer Level Packaging	\$2.1					14%				
Total Market	\$55.5	18%	19%	14%	7%	14%	3%	0.5%	0.5%	0.2%

China silicon wafer suppliers far behind global suppliers	China silicon waf	er suppliers fa	r behind alol	bal suppliers
---	-------------------	-----------------	---------------	---------------

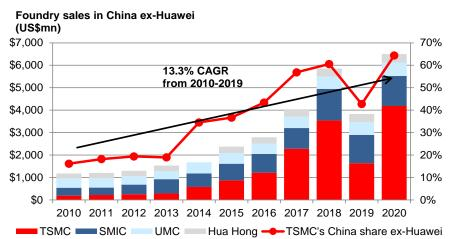
China players	Market share	Global players	Market share	Asian players to displace Western
NSIG	0% for 12". 1-2% for 8"	Shin-Etsu	30%	✓
Tianjin Zhonghuan Semiconductor	<3%	SUMCO	27%	✓
Regional players in China	Market share	GlobalWafers	18%	✓
Ferrotec – GlobalWafers JV	5% for 8"	Siltronic	15%	
GRINM Semiconductor Materials	~1% for <8"?	SK Siltron	10%	✓

TSMC outpacing SMIC at local China fabless

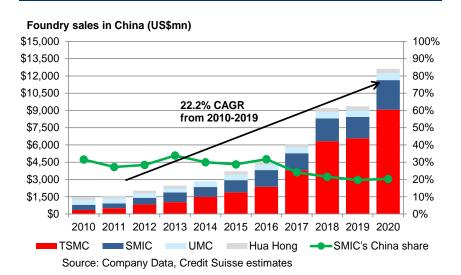




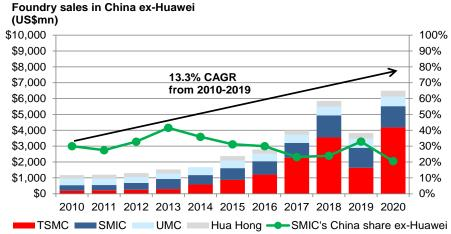




SMIC has lagged TSMC's share gains



SMIC share ex-Huawei has declined





TSMC leads in Al projects in the advanced nodes

Start-ups	Key focus area	Country	Foundry	Most advanced node	Tech investors
AlMotive	Semiconductor chipset and software for automated driving	Hungary	GlobalFoundries	22nm FD-SOI	Cisco, Samsung
Blaize	Vision processing chips	US	TSMC	28nm HPC	Denso, Samsung
BrainChip	Neuromorphic SoC (Akida) that can be function as an SoC or integrated into ASIC	Australia	TSMC	28nm	Listed
Cambricon	Device and cloud processors for Al	China	TSMC	7nm	Alibaba, TCL
Cerebras	Systems Specialized chip for deep-learning applications	US	TSMC	16nm	NA
Deep Vision	Low-power silicon architecture for computer vision	US	TSMC	28nm HPC	NA
DeepcreatIC	Heterogeneous neuromorphic chips	China	SMIC	40nm	NA
Deephi	Compressed CNN networks and processors	China	TSMC	7nm	Xilinx
DinoPlus	High-performance and ultra-low latency AI chipsets for 5G/edge computing	US	NM	NM	NA
Enflame	Cloud-based deep learning chips for AI training platforms	China	GlobalFoundries	12nm LP	Tencent, SummiView
Esperanto	Massive array of RISC-V cores	US	TSMC	7nm	Western Digital
GrAI Matter Labs	Al chipsets designed for ultra-low latency and low power processing at the edge	France	TSMC	28nm	NA
Graphcore	Graph-oriented processors for deep learning	UK	TSMC	16nm	Dell
Groq	Google spinout working on deep learning chip	US	NM	14nm	NA
Habana Labs	Programmable deep learning accelerators for data center training and inference	Israel	TSMC	7nm	Intel
Hailo	Specialized deep learning microprocessor	Israel	NM	NM	NEC
Horizon Robotics	Chipsets and solutions for smart Home, automotive and public safety	China	TSMC	16nm	SK Hynix
IntelliGo	Hardware and software for image and speech processing	China	NM	NM	Mediatek
Intengine Tech	Al chips for embedded system for edge computing	China	NM	NM	NA
Kneron	NPU that accelerates neural network models making possible applications (e.g. face detection and gesture control) in embedded devices	US	TSMC	16nm	Alibaba, Himax, Qualcomm
Lightmatter	Programmable photonic to accelerate critical operations in deep neural networks	US	NM	NM	Alphabet
Lynxi	Brain-like computing chip for high performance computing	China	NM	28nm	NA
Mythic	Ultra-low power neural networking inference chips based on flash+analog+digital	US	Fujitsu	40nm	Lam Research, Micron, Softbank
Novumind	Al for IoT	US	TSMC	7nm	NA
Preferred Networks	Real time data analytics and chipset solutions with deep learning library	Japan	TSMC	12nm	Hitachi, Fanuc
Reduced Energy Microsystems	Chipset solutions for deep learning and machine vision with low power consumption	US	GlobalFoundries	22nm FD-SOI	NA
SambaNova	Reconfigurable Array platform for matrix arithmetic for Al applications	US	NM	NM	Google, Intel
SenseTime	Chipset solutions for computer vision	China	NM	NM	Softbank, Singtel, Qualcomm, Alibaba
SiMA.ai	Machine Learning SoC platform for high performance and low power consumption	US	NM	NM	Dell
Syntiant	Customized analog neural networks	US	NM	40nm ULP	Amazon, Microsoft, Intel
Tenstorrent	Deep learning processor for faster training and adaptability to future algorithms	Canada	GlobalFoundries	12nm	NA
Thinkforce	Al chips for edge computing	China	NM	NM	NA
Tsinghua Thinker	Low power AI chips for edge computing	China	TSMC	65nm LP	Tsinghua VC
Unisound	Chipsets for Al-based speech and text capability	China	TSMC	28nm	Qihoo
Vathys	Chipset design for deep learning supercomputers	US	NM	NM	NA
Wave Computing	ASIC solutions for deep learning computers	US	TSMC	7nm	Samsung
Xanadu	Quantum photonic processors	Canada	NM	NM	NA

Source: Company data, Credit Suisse



China foundries target a broad range of applications

0	English	CR Micro	ASMC	XMC	Huahong	Huali	SMIC
Company	Chinese	华润微	上海先进	武汉新芯	华虹半导体	上海华力	中芯国际
	0.5µm	✓	✓		✓		
	0.35µm	✓	✓		✓		✓
	0.25µm	✓			✓		✓
	0.18/0.15µm	✓			✓		✓
	0.13/0.11µm	✓			✓		✓
Node	90nm			✓	✓		✓
Node	65/55nm			✓	✓	✓	✓
	45nm			✓			
	40nm					✓	✓
	28nm					✓	✓
	22nm					✓	
	14nm					✓	✓
	Logic			✓	✓	✓	✓
	Analog	✓			✓	✓	✓
	Pow er	✓	✓		✓	✓	✓
Application	Display driver IC				✓	✓	✓
Аррисацоп	CMOS image sensor			✓	✓	✓	✓
	Memory	✓		✓	✓	✓	✓
	Radio frequency	✓		✓	✓	✓	✓
	MEMS	✓	✓		✓	✓	✓
	6"	116	24	0	0	0	0
Capacity in 2019	8"	111	29	0	178	0	228
	12"	0	0	135	23	169	221

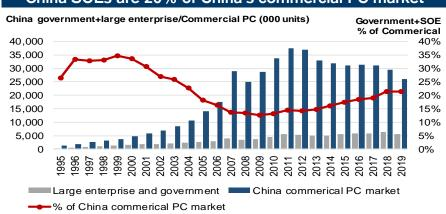
Source: Company Data, Credit Suisse

China's CPU suppliers target domestic PCs/Servers

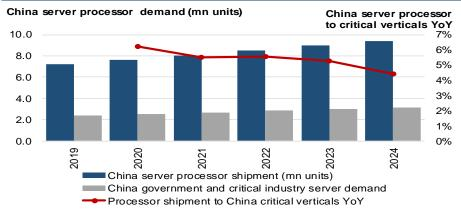
	(Comparison for t	the technology	development for t	the major China CPU fabless
--	---	------------------	----------------	-------------------	-----------------------------

China CPU fabless	Phytium	Zhaoxin	HiSilicon	Hygon	Loongson	Sunway
	飞腾	兆芯	海思	海光	龙芯	申威
Shareholders	China Great Wall, CEC Group	Shanghai Zhaoxin (VIA + Shanghai government)	Huawei	Sugon, AMD, Hygon	Institute of Computing Technology, Chinese Academy of Sciences	Wuxi Jiangnan Institute of Computing Technology
Architecture	ARM v8	x86	ARM v8	x86	MIPS64	Sunway 64
PC CPU	FT2000/4	KX-6000	Kunpeng 920s	3185	3A4000	SW1621
	2.0GHz	2.0GHz	2.0GHz	3.2GHz	2.0GHz	2.0GHz
Tech spec	Quad core	Quad core	Quad / Octa	8 cores	Quad core	16 core
	64 bit	64 bit	64 bit	64 bit	64 bit	64 bit
Manufacturing node	16nm	16nm	7nm	14nm	28nm	40nm
Server CPU	S2500	KH-30000	Kunpeng 920	7185	3B4000	SW26010
	2.2GHz	3.0GHz	2.5GHz	2.0GHz	2.0GHz	1.45GHz
Tech spec	64 cores	Octa cores	64 cores	32 cores	Quad core	260 cores
	64 bit	64 bit	64 bit	64 bit	64 bit	64 bit
Manufacturing node	16nm	16nm	7nm	14nm	28nm	28nm
IC design partner	Alchip, EE2	VIA	NA	AMD	NA	NA
Ecosystem support	Strong	Strong	Strong	Strong	Limited	Limited
Security	High	High	High	High	High	High
China technology control	Medium-High	Low	Medium-High	Low	High	High

China SOEs are 20% of China's commercial PC market



China's SOE server demand 7mn units/year

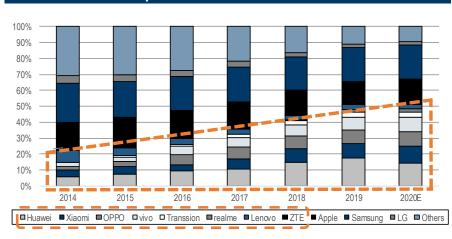




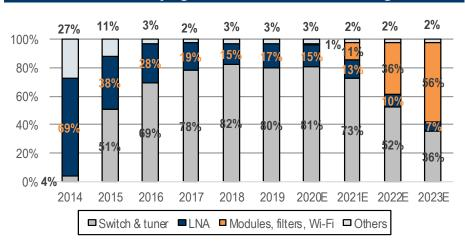
China's RF suppliers target the mobile front-end

	Maxscend	Vanchip (MediaTek)	Huawei HiSilicon	UniSOC	OnMicro (Huntersun)	Will Semi	Etra Semi	RadRock
	卓胜微	唯捷创芯			昂瑞微 (中科汉天下)	韦尔半导体	宜确半导体	锐石创芯
Switch	Χ	X	Χ	Х	Χ	Х	Х	Х
LNA	Χ		Χ	Х	Х	Х	Х	
PA	Χ	Х	Χ	Х	Х		Х	Х
Filter	Χ	X	Χ					
Module	Х	Х	Х		Х			Х
	Kangxi	Lansus	China UniChip	Smarter Micro	CanaanTek	Microgate	Deqing Huaying	Shoulder
	Kangxi 康希通信	Lansus 飞骧科技	China UniChip 中普微	Smarter Micro 慧智微电子	CanaanTek 迦美信芯	Microgate 麦捷微科技	Deqing Huaying 德清华莹	Shoulder 好达电子
Switch						_		
Switch LNA	康希通信	飞骧科技	中普微		迦美信芯	_		
	康希通信 X	飞骧科技	中普微		迦美信芯 x	_		
LNA	康希通信 X X	飞骧科技 X	中普微 X	慧智微电子	迦美信芯 x	_		

China's smartphone OEMs had 51% share in 2019



Maxscend diversifying into modules and launching filters





Companies Mentioned (Price as of 16-Nov-2020)

AAC Technologies (2018.HK, HK\$43.65) AECOM (ACM.N. \$49.51) ASE Industrial Holdings (3711.TW, NT\$71.9) Actions (ACTSy.BE-%16) Actions (ACTSy.BE-%16) Actions (ACTSy.BE-%16) Actions (ACTSv.BE^L16) Actions (Act 5.9): Der"Lift)
Allibaba Group Holding Limited (9988.HK, HK\$254.0)
Allibaba Group Holding Limited (8ABA.N, \$260.84)
Amkor Technology Inc. (Alk(R; O., \$13.3)
Amlogic (888099.SS, Rmb70.0)
Aspeed (5274.TWO, NT\$1320.0)
BOE (000725.SZ, Rmb5.38) BYD Flectronic (0285 HK HK\$36.6) CR Micro (688396 SS Rmb53 55) CR Micro (688396.SS, Rmb179.2) Cambricon (688256.SS, Rmb179.2) ChipMoS Technologies Inc. (8150.TW, NT\$30.0) Chipbond (6147.TWC, NT\$64.7) Dahua (002236.SZ, Rmb22.9) Dahua Tech (002236.ZK, Rmb22.95) Digital China (000034.SZ, Rmb31.36) Digital China (000034.5.C, kmb31.36) Egis Technology Inc. (6462.TWO, NT\$162.0) Elan Microelectronics Corp (2458.TW, NT\$133.5) Fortune Tech (300493.5Z, Rmb8.97) GUC (3443.TW, NT\$344.0) Gigadevice (603986.SS, Rmb200.5) Goertek (002241.ZK, Rmb41.47) Goodly (603160 SS Rmb178 46) Haier Smart Home (600690.SS, Rmb28.73)
Hi Silicon (Unlisted) Himax Technologies, Inc. (HIMX.OQ, \$4.19) Hua Hong Semiconductor Limited (1347.HK, HK\$31.3) Huatian (002185.SZ. Rmb15.38) Huavi Flor (600290 SS Pmh2 25) Huavi Tencent (0419 HK HK\$0 160 JCET (600584.SS, Rmb42.47) JD.com (JD.O, \$92.08) JD.com (9618.HK, HK\$368.0) JD.com (JD.OQ. \$92.08) Jingrui Holdings (1862.HK, HK\$2.09) Lenovo Group Ltd (0992.HK, HK\$5.17) Luxshare (002475.SZ, Rmb52.79) Maxscend (300782.SZ, Rmb522.37) MediaTek Inc. (2454.TW, NT\$694.0) Montage (688008.SS, Rmb77.03) NAURA (002371.SZ, Rmb179.4) NAURA (002371.ZK, Rmb181.87) Navinto (002405.SZ, Rmb15.41) Navinfo (002405.SZ, Rmb15.41) Novatek Microelectronics Corp Ltd (3034.TW, NT\$291.0) Panda Holding (600599.SS, Rmb6.02) Parade Technologies (4966.TWO, NT\$1085.0) Powertech (Chinsteld)
Powertech Technology (6239.TW, NT\$91.7)
Raytron Tech (688002.SS, Rmb84.55)
Razer Inc. (1337.HK, HK\$2.55)
Realtek Semiconductor (2379.TW, NT\$369.0) SG Micro (300661.SZ, Rmb305.48) SKYWORTHDT (000810.SZ, Rmb8.99) Sanan Optoelectronics Co. Ltd (600703.SS, Rmb25.45)
Semiconductor Manufacturing International Corp. (0981.HK, HK\$23.4)
Sileray (8415 TW, MT82990 0) Semiconductor Manufacturing international Corp. (0981.His Silergy (6415.TW, NT\$290.0) Skyworth Digital (0751.Hik, Hi\$2.3) Sunway Communication (300136.52, Rmb44.97) Synnex Technology International Corp (2347.TW, NT\$43.5) Taiwan Semiconductor Manufacturing (2330.TW, NT\$484.0) Talwan Semiconductor Manufacturing (2330.TV Talman (800056.52. Rmb14.7)
TongFu (002156.SZ, Rmb24.94)
Tongda (8698.HK, HK\$0.455)
Tower Semiconductor (TSEM.OQ, \$22.99)
Tower Semiconductor (TSEM.TA, agora7478.0) USI (601231.SS, Rmb21.93) United Microelectronics (2303.TW, NT\$32.2) Vanguard International Semiconductor (5347.TWO, NT\$98.5)
WINGTECH (600745.SS, Rmb107.1)
Will Semi (603501.SS, Rmb199.8)

Disclosure Appendix

Analyst Certification

ZTE (0763.HK, HK\$20.3) INIRON (048530.KQ, W14.050)

Win Semiconductors Corp (3105.TWO, NT\$332.0) Xiaomi (1810.HK, HK\$25.2) ZTE (000063.SZ, Rmb35.17)

I, Randy Abrams, CFA, certify that (1) the views expressed in this report accurately reflect my personal views about all of the subject companies and securities and (2) no part of my compensation was, is or will be directly or indirectly related to the specific recommendations or views expressed in this report

As of December 10, 2012 Analysts' stock rating are defined as follows:

Outperform (O): The stock's total return is expected to outperform the relevant benchmark* over the next 12 months.



Neutral (N): The stock's total return is expected to be in line with the relevant benchmark* over the next 12 months.

Underperform (U): The stock's total return is expected to underperform the relevant benchmark* over the next 12 months.

"Relevant benchmark by region: As of 10th December 2012, Japanese radings are based on a stock's total return relative to the analyst coverage universe which consists of all companies covered by the analyst within the relevant stacking with Objecthrons representing the most attractive, heart stacking further than the relevant stacking the control of the relative time of the stacking further than the relative time of the stack of the relative time of the stacking further than the relative time of the stacking further than the relative time of the stacking further than the relative time of the stacking time the relevant stacking are based on a stock's lotal return relative to the average time time relevant stacking are based on a stock's lotal return relative to the average lotal return of the relative stacking are based on a stock's lotal return relative to the average lotal return of the Revision Internative (incline - SAP BSE Senses Index); prior to 2nd October 2012 U.S. and Canadian ratings were based on (f) a stock's should be lotal return produced lot let inturn (ETR) calculation includes 12 month rolling dividend yield. An Outperform rating is assigned where an ETR is greater than or equal to 17 5%; Underperform where an ETR is greater than or equal to 17 5%; Underperform where an ETR is greater than or equal to 17 5%; Underperform where an ETR is enter than or equal to 17 5%; Underperform where an ETR is enter than or equal to 17 5%; Underperform where an ETR is enter than or equal to 17 5%; Underperform where an ETR is enter than or equal to 17 5%; Underperform where an ETR is enter than or equal to 17 5%; Underperform where an ETR is enter than or equal to 17 5%; Underperform where an ETR is enter than or equal to 17 5%; Underperform where an ETR is enter than or equal to 17 5%; Underperform where an ETR is enter than or equal to 17 5%; Underperform where an ETR is enter than or equal to 17 5%; Underperform where an ETR is enter than or equal to 17 5%; Underperform where an ETR is enter than or equal to

Restricted (R): In certain circumstances, Credit Suisse policy and/or applicable law and regulations preclude certain types of communications, including an investment recommendation, during the course of Credit Suisse's engagement in an investment banking transaction and in certain other circumstances.

Not Rated (NR): Credit Suisse Equity Research does not have an investment rating or view on the stock or any other securities related to the company of this time.

Not Covered (NC): Credit Suisse Equity Research does not provide ongoing coverage of the company or offer an investment rating or investment view on the equity security of the company or related products.

Volatility Indicator [V]: A stock is defined as volatile if the stock price has moved up or down by 20% or more in a month in at least 8 of the past 24 months or the analyst expects significant volatility going forward.

Analysts' sector weightings are distinct from analysts' stock ratings and are based on the analyst's expectations for the fundamentals and/or valuation of the sector* relative to the group's historic fundamentals and/or valuation:

Overweight: The analyst's expectation for the sector's fundamentals and/or valuation is favorable over the next 12 months.

Market Weight: The analyst's expectation for the sector's fundamentals and/or valuation is neutral over the next 12 months.

Underweight: The analyst's expectation for the sector's fundamentals and/or valuation is cautious over the next 12 months.

*An analyst's coverage sector consists of all commanies covered by the analyst within the relevant sector. An analyst may cover multiple sectors

Credit Suisse's distribution of stock ratings (and banking clients) is:

Global Ratings Distribution		
Rating	Versus universe (%)	Of which banking clients (%
Outperform/Buy*	51%	(33% banking clients)
Neutral/Hold*	36%	(28% banking clients
Underperform/Sell*	11%	(21% banking clients

Please click here to view the MAR quarterly recommendations and investment services report for fundamental research recommendations.

For purposes of the NYSE and FINRA ratings distribution discbosure requirements, our stock ratings of Outperform, Neutral, and Underperform most closely correspond to Buy, Hold, and Sell, respectively; however, the meanings are not the same, as our stock ratings are determined on a relative basis. (Please refer to definitions above.) An investor's description to buy or sell a security should be based on investment despectives, current holdings, and other individual factors.

Important Global Disclosures

Credit Suisse's research reports are made available to clients through our proprietary research portal on CS PLUS. Credit Suisse research products may also be made available through third-party vendors or alternate electronic means as a convenience. Certain research products are only made available through CS PLUS. The services provided by Credit Suisses analysts to clients may depend on a specific client's preferences regarding the frequency and manner of receiving communications, the client's risk profile and investment, the size and scope of the overall client relationship with the Firm, as well as legal and regulatory constraints. To access all of Credit Suisses services are research that you are entitled to receive in the most timely manner, please contact your sales representable or op to thirp-fluss credit suisses com.

Credit Suisse's policy is to update research reports as it deems appropriate, based on developments with the subject company, the sector or the market that may have a material impact on the research views or opinions stated herein.

Credit Suisse's policy is only to publish investment research that is impartial, independent, clear, fair and not misleading. For more detail please refer to Credit Suisse's Policies for Managing Conflicts of Interest in connection with Investment Research: https://www.credit-suisse.com/sites/disclaimers-liben/managing-conflicts.html.

Any information relating to the tax status of financial instruments discussed herein is not intended to provide tax advice or to be used by anyone to provide tax advice. Investors are urged to seek tax advice based on their particular circumstances from an independent tax professional.

Credit Suisse has decided not to enter into business relationships with companies that Credit Suisse has determined to be involved in the development, manufacture, or acquisition of affir-personnel mines and cluster munitions. For Credit Suisse's position on the issue, please see https://www.credit-suisse.com/media/assets/corporate/docs/about-us/responsibility/banking/policy-sumanies-en.pdf.

The analyst(s) responsible for preparing this research report received compensation that is based upon various factors including Credit Suisse's total revenues, a portion of which are generated by Credit Suisse's investment banking activities

For date and time of production, dissemination and history of recommendation for the subject company(ies) featured in this report, disseminated within the past 12 months, please refer to the link: https://rave.credit-suisse.com/disclosures/view/report?i=1627118v=-5eo35amubj040qqdiqx5flp22

Singapore recipients should contact Credit Suisse AG, Singapore Branch for any matters arising from, or in connection with, this research report. The analyst(s) involved in the preparation of this report may participate in events hosted by the subject company, including site visits. Credit Suisse does not accept or permit analysts to accept payment or reimbursement for travel expenses associated with these events.

For Credit Suisse Securities (Canada), Inc.'s policies and procedures regarding the dissemination of equity research, please visit https://www.creditsuisse.com/sites/disclaimers-ib/en/canada-research-policy.html.

Investors should note that income from such securities and other financial instruments, if any, may fluctuate and that price or value of such securities and instruments may rise or fall and, in some cases, investors may lose their entire principal investment

Taiwanese Disclosures: This research report is for reference only. Investors should carefully consider their own investment risk and note they may be subject to the applicable rules and regulations in Taiwan. Investment results are the responsibility of the investor. Reports written by Taiwan based analysts on non-Taiwan listed companies are not considered as recommendations to buy or sell securities. Reports may not be reproduced without the permission of Credit Suisse. Pursuant to the 'Taiwan Stock Exchange Regulations Governing Securities Firms Recommending Trades in Securities to Customers' and the 'Taipei Exchange Rules Governing Securities Firms Recommending Trades in Securities to Customers', in order for a non-client of Credit Suisse AG, Taipei Securities Branch to receive this research report, no provision by such non-client of the content of the report to a third party, nor any conflict of interest, is permitted. By receiving this research report, any such non-client is deemed to acknowledge and accept our terms and disclaimers included herein.

This research report is authored by:

Credit Suisse AG, Taipei Securities Branch... Randy Abrams, CFA

To the extent this is a report authored in whole or in part by a non-U.S. analyst and is made available in the U.S., the following are important disclosures regarding any non-U.S. analyst contributors: The non-U.S. research analysts listed below (if any) are not registered/qualified as research analysts with FINRA. The non-U.S. research analysts listed below may not be associated persons of CSSU and therefore may not be subject to the FINRA 2241 restrictions on communications with a subject company, public appearances and trading securities held by a research analyst account.

Important disclosures regarding companies that are the subject of this report are available by calling +1 (877) 291-2683. The same important disclosures, with the exception of valuation methodology and risk discussions, are also available on Credit Suisse's disclosure website at https://rave.credit-suisse.com/disclosures . For valuation methodology and risks associated with any recommendation, price target, or rating referenced in this report, please refer to the disclosures section of the most recent report regarding the subject company.



This sport is produced by subsidiaries and affiliates of Chell Seisse operating under its Cabbal Markets Division. For more information on our shouture, please use the bibowing link highes have used a size or anniation was a clear or executed for a located may be could be causely as a located may be could be causely as located may be could be causely as a located may be compared to the located may be could be causely as located may be could be causely as a located may be maked for to other, or any copy of any to planted year year, a terminal by a copy of a final based on the property of the prop process decommendation by any. Please in the particular for the beaution and of section of the particular for the beaution and of section and operation and operation assembled in the special leads to the section of content for the particular for the section of investments. Past performance should not be taken as an indication or guarantee of future performance, and no representation or warranty, express or implied, is made regarding future performance. Information, opinions and estimates contained in this report can be as received in this report can be as received in this report can be as received as feet. The value of spot fields a judgment of this original date of placification by CS and or as single to change with court. The price, which of and in rome brain any of the sourches or for familiar all manners in any office or the court of the source brain and the source of the source of the source or familiar all manners and price or the court of the source or familiar and the source of the source or familiar and the source of the source of the source or familiar and the source of the source of the source or familiar and the source of the source of the source or familiar and the source of the source of the source or familiar and the source of the source naterial of CS, CS has not reviewed any such site and takes no responsibility for the content contained therein. Such address or hyperfirk (notuding addresses or hyperfirks to CS's own website material) is provided solely for your convenience and information and the content of any such website does not in any way form part of this document. Accessing such website or following such link through this report or CS's website shall be all your own risk.

This export is since for distributed in Exportant billion (proced Consequence and Exportant Consecution (proced Consequence (p Earch de nombreuts Code State (Basil SA et al efficie. Marcie State (Basil SA) et al efficie SA) et al efficie SA et al efficie S urose) Limited, Seoul Branch: Taiwan: Credit Suisse AG Taipei Securifies Branch: Indonesia: PT Credit Suisse Sekuritas Indonesia: Philippines: Credit Suisse Securifies (Philippines: Credit Suisse Securifies (Philippines) Inc., and elsewhere in the world by the relevant authorise affiliate of the above.

Additional Regional Disclaimers Australia: Credit Suisse Securities (

surfises (Europe) Limited (*CSSEL*) and Oredit Suisse International (*CSI*) are authorised by the Prudential Reculation Authority and reculated by the Financial Conduct Authority (*FCA*) and the Prudential Reculation Authority and reculated by the Financial Conduct Authority (*FCA*) and the Prudential Reculation Authority and reculated by the Financial Conduct Authority (*FCA*) and the Prudential Reculation Authority (*FCA*) and *FCA* (*FCA*) and used to Nava, with offer the Muldell Land CSSE, and CSS do not that an Adultation Francisis Science Landows (FVSE), yet as except from the agreement in both on FVSE, and the Notice Landows (FVSE) and the Landows (FVSE) are as except from the agreement in both on FVSE, and the Notice Landows (FVSE) are as except for the Muldell Landows (FVSE) are as except from FVSE). The adult is not of distallation to be selded as a side of selded as a finite desired and the following of the Muldell Landows (FVSE) are as except for the Muldell Landows (FVSE) and the Muldell Landows (FVSE) are as except for the Muldell Landows (FVSE) and the Muldell Landows (FVSE) are as except for the Muldell Landows (FVSE) and the Muldell Landows (FVSE) are as except for the Muldell Landows (FVSE) and the Muldell Landows (FVSE) are as except for the Muldell Landows (FVSE) and the Muldell Landows (FVSE) are as except for the Muldell Landows (FVSE) and the Muldell Landows (FVSE) are as except for the Muldell Landows (FVSE) and the Muldell Landows (FVSE) are as for the Muldell Landows (FVSE) and the Muldell Landows (FVSE) are as for the Muldell Landows (FVSE) and the Muldell Landows (FVSE) are as for the Muldell Landows (FVSE) and for the Muldell Landows (FVSE) and the Muldell Landows (FVSE) are as for the Muldell Landows (FVSE) and the Muldell Landows (FVSE) are as for the Muldell Landows (FVSE) and the Muldell Landows (FVSE) are as for the Muldell Landows (FVSE) are as for the Muldell Landows (FVSE) and the Muldell Landows (FVSE) are as for the Muldell Landows (FVSE) are as for the Muldell Landows (FVSE) and the Muldell Landows (FVSE) are as for the Muldell Landows (FVSE CRAM) as showed by the Southers of European Commission under USBs, which differ from Auditation as CRAM) as empty from the requirement to hold an APSL under the Companies And in respect depositing Francial Services. Deer States Asset Management LLC (SSAM) as showed by the Southers and European Commission under USBses, which differ from Auditation bear. CSAM Generated an APSL and a severythron the requirement to hold an APSL under the Companies APSL under the Companie 708) ("CSEAL") is an AESL holder in Australia (AESL 237237).

n ArSt. Incider in Australia (ArSt. 237237).
h provided to residents of Malaysia is authorised by the Head of Research for Credit Suisse Securities (Malaysia) Sdn Bhd, to whom they should direct any queries on +603 2723 2020.

Suppose. This sport in this stop is a state of the state mestor, expert investor or oversease investor, Cledi Suisse AG, Singapore Branch is exempted from complying with certain compliance requirements under the Financial Advisors Act, Chapter 110 of Singapore (the 'FAA'), the Financial Advisors legislations and the relevant Notices and Guidelines issued thereunder, in respect of any financial advisory service which Chedi Suisse AG, Singapore Branch may provide to you.

ELT This report has been produced by subsidiaries and affiliates of Oracif Suisse operating under its Global Markets Division
In practicions where CS and already registered or licenses to loads in securities, transactions will only be effected in accordance with applicable securities registation, which will vary from jurisdiction to jurisdiction and may require that the trade be made in

Injustices where CS is notationally registered to formed to be the in south to extend the name of the contraction with any placeble southers legislation under all values of the policy of the policy

impartial or otherwise). Copyright © 2020 CREDIT SUISSE AG and/or its affiliates. All rights reserved.

When you purchase non-listed Japanese fixed income securities (Japanese government bonds, Japanese municipal bonds, Japanese government guaranteed bonds, Japanese corporate bonds) from CS as a selier, you will be requested to pay the